



Attentional control mediates the relationship between social anhedonia and social impairment

Citation

Tully, Laura M., Sarah Hope Lincoln, and Christine I. Hooker. 2014. "Attentional control mediates the relationship between social anhedonia and social impairment." Frontiers in Psychology 5 (1): 1384. doi:10.3389/fpsyg.2014.01384. http://dx.doi.org/10.3389/fpsyg.2014.01384.

Published Version

doi:10.3389/fpsyg.2014.01384

Permanent link

http://nrs.harvard.edu/urn-3:HUL.InstRepos:13581108

Terms of Use

This article was downloaded from Harvard University's DASH repository, and is made available under the terms and conditions applicable to Other Posted Material, as set forth at http://nrs.harvard.edu/urn-3:HUL.InstRepos:dash.current.terms-of-use#LAA

Share Your Story

The Harvard community has made this article openly available. Please share how this access benefits you. <u>Submit a story</u>.

Accessibility



Attentional control mediates the relationship between social anhedonia and social impairment

Laura M. Tully*, Sarah Hope Lincoln and Christine I. Hooker

Social Neuroscience and Psychopathology Laboratory, Department of Psychology, Harvard University, Cambridge, MA, USA

Edited by:

Martial Mermillod, Clermont University, France

Reviewed by:

Giancarlo Dimaggio, Centro di Terapia Metacognitiva Interpersonale, Italy Thomas Kwapil, University of North Carolina at Greensboro, USA

*Correspondence:

Laura M. Tully, Social Neuroscience and Psychopathology Laboratory, Department of Psychology, Harvard University, William James Hall, 33 Kirkland Street, Cambridge, MA 02138, USA e-mail: Itully@fas.harvard.edu Social anhedonia (SA), a trait-like disinterest in social contact and diminished capacity to experience pleasure from social interactions, is consistently associated with social impairments in both healthy and clinical populations. However, the mechanisms underlying the relationship between SA and social impairment are poorly understood. Attentional control, selecting and focusing on relevant information and inhibiting irrelevant, may be one such mechanism. We examined individual differences in SA, attentional control, and social impairment in 108 healthy adults. High SA related to low attentional control and high social impairment. Moreover, attentional control as one mechanism underlying aberrations in the fundamental human need for social contact. Although both attentional deficits and social impairment have been separately noted in SA, the relationship between SA, attentional control and social impairment have been separately noted in SA, the relationship between SA, attentional control and social impairment in this non-clinical sample reflects a novel contribution.

Keywords: social anhedonia, attentional control, social functioning, psychosis-proneness, schizotypy, schizophrenia

INTRODUCTION

The desire for frequent and meaningful social interactions is a fundamental human motivation (Baumeister and Leary, 1995). Social anhedonia (SA), a trait-like disinterest in social contact and diminished capacity to experience pleasure from social interactions, is an example of when this need to belong goes awry (Silvia and Kwapil, 2011). Although socially anhedonic individuals report a genuine preference for solitude and reduced negative affect when alone (Brown et al., 2007; Kwapil et al., 2009), their asocial solitude negatively impacts their psychological well-being. High SA individuals report fewer social supports and less satisfaction with their existing social supports (Blanchard et al., 2011), avoidant attachment (Troisi et al., 2010), decreased social competence, and overall poor social functioning (Llerena et al., 2012) - all factors that are known to adversely impact important physical and mental health outcomes, possibly due to the lack of protective effects conveyed by social contact (Miller et al., 2008; Silvia and Kwapil, 2011). Indeed, high SA is consistently identified as a risk factor for psychiatric disorders (Watson and Naragon-Gainey, 2010), particularly schizophrenia-spectrum disorders. Meehl (1962) conceptualized SA as a feature of schizotypy – personality characteristics indicative of genetic liability for schizophrenia. Consistent with Meehl's theory, SA is one of the strongest predictive traits of conversion to schizophrenia-spectrum disorders (Kwapil, 1998), and, similar to findings in non-clinical populations, is a key factor contributing to the characteristic social deficits in schizophrenia (Meehl, 1962; Blanchard et al., 1998, 2000). Collectively, existing evidence consistently associates high SA with poor social functioning in both healthy and clinical populations.

Although logically it follows that a reduced desire for social contact would lead to fewer friends and social engagements (i.e.,

poor social functioning), the underlying reason for *why* high SA individuals have poor social functioning is not entirely known. One proposal is that the consequences of SA may be related to deficits in attentional control, also termed effortful control, executive control, or cognitive control, and operationalized as the capacity to engage the inhibitory functions necessary to maintain task-relevant processing and goal oriented behavior (Derryberry and Reed, 2002; Lesh et al., 2011; Tully and Niendam, 2014). A core aspect of attentional control is the ability to inhibit prepotent responses in favor of subdominant ones - a self-regulatory mechanism that is likely a key component of successful social functioning (Heatherton and Wagner, 2011). Social interactions require the ability to filter out distracting/irrelevant information in order to attend to the relevant (e.g., in the "cocktail party" environment). This may be especially important in the context of emotional information: attentional control capabilities predict negative affect (Posner et al., 2002), response to conflict with a partner (Hooker et al., 2010), and response to social rejection (Gyurak et al., 2012), indicating that deficits in the ability to use attentional control to manage social/emotional information could harm social relationships over time, thereby negatively impacting social functioning. In this context, attentional control can be conceptualized as a domain-general system that assigns control resources to affect social behavior through multiple higher-level processes, such as the control of emotional information (Tully and Niendam, 2014), and other socially relevant processes such as theory of mind (ToM) and metacognition. This is consistent with the idea that neurocognitive impairments effect functioning via social cognitive impairments (Green et al., 2000; Schmidt et al., 2011), in which neurocognitive processes are the "building blocks" that precede socially relevant processes. In this study we examine attentional control as one of these neurocognitive processes.

Socially anhedonic but otherwise healthy individuals are impaired on tasks requiring attentional control, such as the Stroop paradigm (Giraldez et al., 2000) and the Wisconsin Card Sorting Task (Barrantes-Vidal et al., 2003). However, despite evidence demonstrating attentional control deficits in SA, the impact of these deficits on social functioning is rarely considered. In our previous work, we found high SA individuals demonstrated deficits in the attentional control of emotion information on an experimental task specifically designed to assess the ability to inhibit task-incongruent irrelevant negative faces, but these deficits did not relate to social impairments (Tully et al., 2012). However, highly specific experimental tasks may be too narrow to capture the effect of attentional control on social functioning. Here we sought to extend these findings by examining individual differences in attentional control as it naturally varies along a continuous dimension so as to better capture the multiple inhibitory demands of the social environment.

To test whether attentional control underlies the relationship between SA and social impairment, the present study investigates the relationship between individual differences in SA, attentional control, and social impairment in a large, representative, community sample. Specifically, we investigated whether attentional control mediates the relationship between SA and social impairment. Mediation analysis provides a meaningful statistical method for describing the mechanisms through which one variable exerts an effect on another (Hayes, 2009). We assessed SA using the Revised Social Anhedonia Scale (RSAS; Eckblad et al., 1982), attentional control using the Attentional Control Scale (ACS; Derryberry and Reed, 2002), and social impairment using the Social Adjustment Scale-Self-report (SAS-SR; Weissman et al., 1978). We hypothesized that: (1) high SA is associated with low attentional control and high social impairment, (2) low attentional control is associated with high social impairment, and (3) attentional control mediates the relationship between SA and social impairment.

MATERIALS AND METHODS PARTICIPANTS AND PROCEDURES

One hundred and eight individuals participated in the study. Participants were recruited from the Greater Boston area via flyers posted in local cafes, community centers and on college campuses, as well as advertisements posted to online billboards (e.g., craigslist). Respondents to these flyers/advertisements contacted the lab and were scheduled for a screening appointment. Two hundred and twenty six individuals were screened for participation using the Structured Clinical Interview for DSM-IV Axis I Disorders (First et al., 2002), the Structured Clinical Interview for DSM-IV Personality Disorders (First et al., 1997), and the Weschler Abbreviated Scale of Intelligence (WASI; Wechsler, 1999). Inclusion criteria were: English as a first language, intelligence quotient (IQ) above 70, no history of head trauma, no neurological, or major medical illness, no current/past Axis I disorders, no current/past personality disorders (Axis II), no active substance abuse within the past 6 months, and no current/past substance dependence. Clinical interviews were conducted by two trained Ph.D. level clinical psychologists (Laura M. Tully, Sarah Hope Lincoln) and supervised by a licensed clinical psychologist (Christine I. Hooker). An independent clinician conducted reliability assessments on a random sample of ten clinical interviews, revealing a kappa of 0.67, indicative of substantial diagnostic agreement (Landis and Koch, 1977).

Of the 226 individuals screened for participation, 106 were excluded due to current/past Axis I disorders, three were excluded due to current/past personality disorders, and nine did not complete the study (missed appointments/withdrew following consent). Thus, a total of 108 participants met inclusion criteria for the study and completed the three study measures of SA, attentional control, and social impairment (detailed below). Demographics and sample characteristics of these 108 participants are presented in **Table 1**.

Harvard University Institutional Review Board approved the study. Participants gave written informed consent and were paid for their participation.

MEASURES

Social anhedonia

Participants completed the RSAS (Eckblad et al., 1982) – a 40 item true/false self-report scale measuring disinterest in social contact. Example items include: "Just being with friends can make me feel really good" (keyed false); "I attach very little importance to having close friends" (keyed true). Based on published norms, individuals are considered deviant on the RSAS if their score is greater than or equal to 1.96 standard deviation above the mean for their gender group: 16 or higher for females, 20 or higher for males (Kwapil, 1998). The RSAS has been extensively tested in a variety of clinical and non-clinical populations (Cohen et al., 2006; Kerns et al., 2008; Blanchard et al., 2011) and has been shown to have good psychometric properties (Leak, 1991; Blanchard et al., 2000; Fonseca-Pedrero et al., 2009; Chan et al., 2012). SA scores had high internal consistency in the current sample ($\alpha = 0.96$).

Attentional control

Participants completed the ACS (Derryberry and Reed, 2002; Fajkowska and Derryberry, 2010), a 20-item questionnaire measuring three aspects of voluntary attention: focusing attention (nine items), shifting attention (six items), divided attention (five items). Example items: "I have a hard time concentrating when I'm excited about something" (focusing); "I can quickly shift from one task to another" (shifting); "My concentration is good even if there is music in the room around me" (divided). Items are rated on a 1-to-4 scale (1 = never; 4 = always). A full list of scale items are reported in **Table 2**. We used total ACS score in our primary analyses and conducted follow-up analyses using the three subscale scores.

The ACS has high internal consistency; coefficient alpha for the ACS total score is high in this sample ($\alpha = 0.90$), and comparable to prior literature (Fajkowska and Derryberry, 2010), as are the coefficients for each subscale (see **Table 2**). The ACS has also been shown to have good convergent and divergent validity with attentional and personality tests respectively (Fajkowska and

	Total sample	Male	Female	Gender differences
N	108	50	58	$\chi^2(1) = 0.539, p = 0.441$
Age	30.95 (12.87), [18–65]	32.32 (13.07), [18–64]	29.78 (12.69), [18–65]	t(106) = 1.024, p = 0.308
NASI IQ ^a	112.64 (12.92), [81–137]	112.63 (13.52), [81–137]	112.64 (12.51), [82–136]	t(105) = 0.002, p = 0.998
ears of education ^b	14.72 (2.11), [10–20]	14.27 (1.81), [10–18]	15.11 (2.27), [12–20]	t(104) = 2.08, p = 0.04
evel of education: N (%) ^c				
10th grade	1 (0.9)	1 (2.0)	0 (0.0)	$\chi^2(5) = 7.763, p = 0.170$
High school	43 (39.8)	21 (42.0)	22 (37.9)	
In college	16 (14.8)	6 (12.0)	10 (17.2)	
Two year college	2 (1.9)	2 (4.0)	0 (0.0)	
Undergraduate degree	32 (29.6)	16 (32.0)	15 (25.9)	
Graduate degree	11 (10.2)	2 (4.0)	9 (15.5)	
lace: N (%)				
White	77 (71.3)	35 (70.0)	42 (72.4)	$\chi^2(3) = 1.330, p = 0.722$
African American	17 (15.7)	10 (20.0)	7 (12.1)	
Asian American	8 (7.4)	3 (6.0)	5 (8.6)	
Multiracial	4 (3.7%)	2 (4.0)	2 (3.4)	
atino/Hispanic: N (%)	4 (3.7%)	4 (8.0)	0 (0.0)	
ocial anhedonia	12.71 (11.08), [0–40]	13.88 (11.22), [0–38]	11.71 (10.96), [0–40]	t(106) = 1.016, p = 0.312
Attentional control – total	56.44 (10.61), [25–78]	57.5 (11.02), [25–78]	55.53 (10.26), [33–74]	t(106) = 0.959, p = 0.340
Attentional focus	24.55 (5.44), [10–36]	25.5 (5.47), [10–36]	23.74 (5.32), [11–34]	t(106) = 1.690, p = 0.094
ttentional shifting	19.12 (3.34), [10–24]	19.24 (3.61), [10–24]	19.01 (3.13), [11–24]	t(106) = 0.343, p = 0.732
Divided attention	12.76 (3.48), [5–20]	12.76 (3.52), [5–20]	12.77 (3.47), [5–20]	t(106) = 0.023, p = 0.981
Social impairment ^d	58.85 (15.11), [36–109]	61.38 (16.90), [36–109]	56.72 (13.20), [36–89]	t(103) = 1.158, p = 0.116

All data are presented as mean (SD), [range] unless otherwise noted;^a one participant did not complete the WASI IQ;^b three individuals did not report level of education; ^c two individuals did not report race/ethnicity; ^d three participants did not complete the SAS-SR.

Derryberry, 2010). Additionally, as part of a separate follow-up experiment a sub-sample of 54 participants in this study also completed the Digit Span Task – a well-established measure of working memory, which is reliant on attentional control mechanisms (Lesh et al., 2011). We conducted bivariate Pearson correlations examining the relationship between ACS scores and Digit Span performance in this sub-sample of 54 participants. Attentional control showed a moderately strong positive relationship with Digit Span such that higher Digit Span was associated with higher attentional control (r = 0.32, p = 0.02), specifically attentional focusing (r = 0.34, p = 0.012). This provides additional data that the ACS is a valid measure of attentional control mechanisms.

Social impairment

Participants completed the SAS-SR (Weissman et al., 1978), a selfreport questionnaire that consists of 54 questions assessing six major areas of functioning: work, social and leisure activities, relationships with extended family, role as marital partner, parental role, and role within the family unit. Areas of functioning are assessed across four categories: performance at expected tasks, level of conflict with people, interpersonal relations, and feelings and satisfactions. Area scores are averaged to create a single composite score of social impairment.

Intelligence

Full scale IQ scores were estimated using the matrix reasoning and vocabulary subtests of the WASI (Wechsler, 1999).

STATISTICAL ANALYSIS

Data analysis was conducted with IBM SPSS 19.0. Chi square analysis and independent sample *t*-tests were used to assess gender differences and bivariate Pearson correlations were calculated to assess relationships between all variables. Due to three subjects missing data for one or more variables, the sample size used for the mediation analysis was 105.

Mediation analysis

We assessed mediation using bootstrapping, a non-parametric resampling procedure that constructs confidence intervals for the indirect effect of the proposed mediator (Hayes, 2009). Bootstrapping has several advantages over alternative methods. Unlike traditional approaches (e.g., Sobel's *z*-test), bootstrapping does not assume a normal distribution of the indirect effect (MacKinnon et al., 2002), and simulation research indicates that it has more power and better control over type I error rates compared to the causal steps approach (Baron and Kenny, 1986) and product of coefficients approach

Table 2 | Attentional control scale subscale items and reliabilities.

Attentional control subscales	Attentional control scale questions. Rating scale: $1 = $ almost never; $4 = $ always	Coefficient alpha		
Attentional focusing	When I need to concentrate and solve a problem, I have trouble focusing my attention.			
	When I am working hard on something, I still get distracted by events around me.			
	It's very hard for me to concentrate on a difficult task when there are noises around.			
	When I am reading or studying, I am easily distracted if there are people talking in the same room.			
	When trying to focus my attention on something, I have difficulty blocking out distracting thoughts.			
	I have a hard time concentrating when I'm excited about something.			
	When concentrating I ignore feelings of hunger or thirst.			
	After being interrupted or distracted, I can easily shift my attention back to what I was doing before.			
	When a distracting thought comes to mind, it is easy for me to shift my attention away from it.			
Attentional shifting	I can quickly switch from one task to another.	$\alpha = 0.76$		
	It takes me a while to get really involved in a new task.			
	It is difficult for me to coordinate my attention between the listening and writing required when taking notes			
	during lectures.			
	I can become interested in a new topic very quickly when I need to.			
	I have a hard time coming up with new ideas quickly.			
	It is hard for me to break from one way of thinking about something and look at it from another point of view.			
Divided attention	My concentration is good even if there is music in the room around me.	$\alpha = 0.73$		
	When concentrating, I can focus my attention so that I become unaware of what's going on in the room			
	around me.			
	It is easy for me to read or write while I'm also talking on the phone.			
	I have trouble carrying on two conversations at once.			
	It is easy for me to alternate between two different tasks.			
Attentional control – total	-	$\alpha = 0.90$		

(Sobel, 1982), particularly in small to moderate sample sizes (N < 500; Hoyle and Kenny, 1999; MacKinnon et al., 2002).

Here we assessed two mediation models: a single mediator model testing the effect of SA on social impairment through overall self-reported attentional control, followed by a multiple mediator model to determine the specific indirect effects of the three aspects of attentional control (focusing, divided, and shifting attention) on the relationship between SA and social impairment. We conducted bootstrap analysis with the SPSS macro INDIRECT from Preacher and Hayes (2008) to obtain estimates of the indirect effects and associated 95% confidence intervals using the recommended 5000 bootstrap samples. We used the SPSS macro RSQUARE from Fairchild et al. (2009) to calculate the portion of variance accounted for by the mediated effect of attentional control (R^2_{med}).

RESULTS

Table 1 presents demographics and sample characteristics. There were no gender differences on any demographic or self-report measures. SA spanned the full range of possible scores (0–40), and had acceptable spread (interquartile range = 19). 35 participants (32%) – 20 female (34% female participants) and 15 male

(32% male participants) – were high deviant scorers per the cut offs reported by Kwapil (1998). The distribution of SA scores is presented in **Figure 1**.

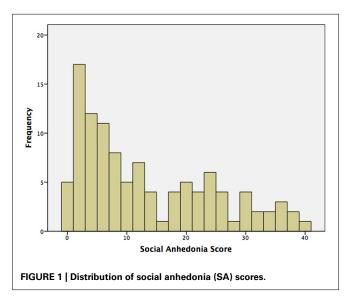


Table 3 | Correlations between all variables.

	IQ	Social	Social	
		anhedonia	impairment	
IQ	-	_	_	
Social anhedonia	-0.11	_	_	
Attentional control – total	0.06	-0.45**	-0.53**	
Attentional focus	0.04	-0.38**	-0.54**	
Attentional shifting	0.15	-0.57**	-0.54**	
Divided attention	-0.04	-0.22*	-0.25*	
Social impairment	-0.07	0.66**	-	

*p < 0.05 (2-tailed); **p < 0.001 (2-tailed).

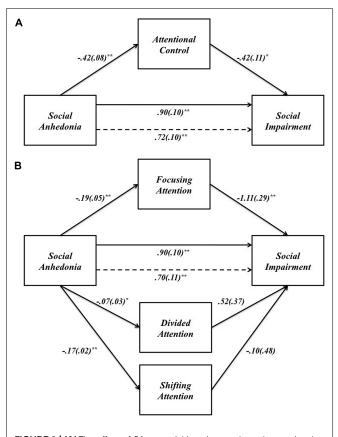
Table 3 presents bivariate Pearson correlation coefficients between IQ and all self-report variables. SA, attentional control, and social impairment were all significantly intercorrelated in the predicted directions; higher SA related to lower attentional control and greater social impairments, and lower attentional control related to higher social impairment. IQ did not significantly relate to any variables, indicating that these relationships are not due to IQ.

MEDIATION ANALYSIS

We assessed the single mediator model in which attentional control is hypothesized to mediate the relationship between SA and social impairment. All four paths were significant in the predicted directions (Figure 2A): SA had a total positive effect on social impairment ($\beta = 0.90$, p < 0.001), and a total negative effect on attentional control ($\beta = -0.42$, p < 0.001); attentional control had a direct negative effect on social impairment ($\beta = -0.42$, p = 0.001). Bootstrap analysis of the indirect effect (Table 4A) revealed a bias corrected 95% confidence interval excluding zero $(CI_{0.95} = 0.08, 0.33)$, demonstrating that attentional control mediates the relationship between SA and social impairment. The direct effect of SA on social impairment, controlling for attentional control, remained significant ($\beta = 0.72$, p < 0.001), indicating that attentional control only partially mediates the relationship between SA and social impairment. The mediated effect of SA on social impairment through attentional control accounts for 19% of the variance in social impairment ($R^2_{med} = 0.19$, $CI_{0.95} = 0.08, 0.32$).

We examined the specific indirect effects of the three components of attentional control in a multiple mediator model (**Figure 2B**). SA had negative effects on all three components of attentional control: focusing ($\beta = -0.19$, p < 0.001), divided ($\beta = -0.07$, p < 0.05), and shifting attention ($\beta = -0.17$, p < 0.001). However, only focusing attention had a significant indirect effect on social impairment ($\beta = -1.11$, p < 0.001); all other paths between components of attentional control and social impairment were non-significant (all p > 0.1). Bootstrap analysis (**Table 4B**) of the specific indirect effect of focusing attention on the relationship between SA and social impairment revealed a bias corrected 95% confidence interval excluding zero (CI_{0.95} = 0.10, 0.36). Confidence intervals for the specific indirect effects of divided attention and shifting attention both included zero, indicating that the relationship between SA and social impairment is partially mediated by one specific aspect of attentional control – focusing attention. Pairwise contrasts revealed the specific indirect effect through focusing attention is larger in magnitude than the specific indirect effect through divided attention. All other pairwise contrasts were non-significant (**Table 4B**).

Our theoretical model, based on prior literature, proposes that SA leads to social impairment via attentional control deficits. However, it is possible that the opposite is true - that social impairment predicts SA via attentional control deficits. Although we cannot speak to causal directions in the absence of longitudinal data, we tested this reverse mediation model in which social impairment is hypothesized to lead to SA via attentional control. Social impairment had a direct positive effect on SA ($\beta = 0.49$, SE = 0.55, p < 0.001) and a direct negative effect on attentional control $(\beta = -0.38, SE = 0.06, p < 0.001)$. However, attentional control did not have a direct effect on SA in this reverse model ($\beta = -0.13$, SE = 0.09, p = 0.15) and the confidence intervals for the indirect effect of attentional control on SA through social impairment included zero ($CI_{0.95} = -0.01, 0.13$), indicating that the model in which social impairment leads to SA via attentional control is not supported by the data.



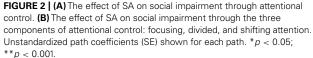


Table 4A | Mediation of the effect of social anhedonia on social impairment through attentional control.

					BC 95% CI	
Indirect effect	Coefficient	Point estimate	Bias	SE	Lower	Upper
Indirect effect of SA on social impairment through attentional control	0.177	0.178	0.002	0.061	0.079	0.327

Table 4B | Mediation of the effect of social anhedonia on social impairment through the three specific components of attentional control: focusing attention, divided attention, and shifting attention.

Specific indirect effect	Coefficient	Point estimate	Bias		BC 95% CI	
				SE	Lower	Upper
Indirect effects						
Focusing	0.207	0.205	0.002	0.080	0.098	0.366
Divided	-0.034	-0.035	-0.002	0.034	-0.136	0.006
Shifting	0.017	0.022	0.006	0.080	-0.142	0.178
Total	0.190	0.192	0.002	0.080	0.044	0.367
Contrasts						
Focusing vs. divided	0.241	0.240	-0.0004	0.088	0.103	0.458
Focusing vs. shifting	0.191	0.183	-0.008	0.112	-0.022	0.419
Divided vs. shifting	-0.050	-0.058	-0.008	0.096	-0.249	0.131

Coefficients are unstandardized; Bias, difference between indirect effect in original sample and bootstrap derived point estimate; SE, bootstrap derived estimate of standard error of indirect effect; BC, bias corrected; CI, confidence interval; 5000 bootstrap samples.

Collectively, these results indicate that attentional control, specifically focusing attention, is one of the mechanisms through which SA leads to social impairment.

DISCUSSION

This study examined the relationship between individual differences in SA, attentional control, and social impairment in a large community sample of healthy individuals. Two main findings emerged: first, we replicated the association between high SA and high social impairment found in previous studies (Katsanis et al., 1992; Cohen et al., 2006; Blanchard et al., 2011) providing further evidence for the presence of social impairments in socially anhedonic but otherwise healthy individuals. Additionally, our results are consistent with prior evidence demonstrating attentional control deficits in high SA and schizophrenia samples, providing further support for the proposal that impaired attentional processes are characteristic of schizophrenia liability (Erlenmeyer-Kimling and Cornblatt, 1992). Second, attentional control partially mediated the relationship between SA and social impairment, accounting for 19% of the variance. Specifically, individuals with higher SA reported lower attentional control and lower social functioning. Although both attentional deficits and social impairments have been separately noted in SA, the relationship between SA, attentional control, and social impairments in this large community sample is a novel contribution to the literature. These findings suggest attentional control is one of the mechanisms underlying aberrations in the fundamental human need for social contact. Specifically, results suggest that

the ability to engage attentional control processes, particularly focusing attention in the presence of irrelevant and distracting stimuli, is a cognitive feature of SA that contributes to social impairments.

Our results have implications for understanding how SA, a dimension of schizotypy that conveys risk for developing schizophrenia-spectrum disorders and a core negative symptom of schizophrenia, relates to the characteristic social impairments of the disorder and those at risk for developing it. Here, mediation analysis demonstrated attentional control is a mediator that accounts for only 19% of the variance in social impairment. This suggests that the effect of attentional control on social impairment may operate through additional variables that reflect the multiple ways that attentional control is used in social contexts. Examination of additional variables would likely account for more variance in social impairment. This is consistent with the conceptualization of attentional control mechanisms as a domain-general system that assigns control resources to facilitate multiple higher-order processes (Lesh et al., 2011), as well as literature demonstrating neurocognitive impairments affect functioning via social cognition and metacognition in schizophrenia (Schmidt et al., 2011). Socially relevant processes such as regulation of emotional information, reward processing, and metacognition are three such higher-order processes through which attentional control could indirectly influence social functioning. We discuss each one briefly below and highlight avenues for future research examining the underlying mechanisms of social impairment in SA.

The role of attentional control in the regulation of emotional information may be particularly important for understanding the pathway between attentional control deficits and social impairment. Social interactions by nature involve affectively salient information, thus deficits in the regulation of emotional information could adversely affect response to interpersonal stressors and consequently social functioning (Tully and Niendam, 2014). Our prior research is consistent with this proposal. Impaired attentional control in schizophrenia contributes to negative affective information exerting inappropriate influence on social judgments (Hooker et al., 2011), and failure to recruit neural mechanisms of attentional control predicts maladaptive responses to interpersonal conflict in healthy (Hooker et al., 2010), schizophrenia (Tully et al., 2014), and high SA samples (Hooker et al., 2014). These findings support a model in which attentional control deficits impact social functioning - particularly response to interpersonal conflict - via impaired attentional control of emotional information.

A second pathway through which attentional control could affect social functioning could be via reward processing mechanisms. For example, impaired engagement of attentional control mechanisms to down-regulate negative affective information could be accompanied by a complimentary deficit in the upregulation of positive affective information, which is thought to underlie the anticipatory pleasure deficit in anhedonia (Pizzagalli, 2010) and could contribute to the associated reward/motivational impairments seen in high SA (Horan et al., 2008). Preliminary evidence is consistent with this proposed role for attentional control in the management of both positive and negative affect (e.g., Vasey et al., 2013). Relatedly, anticipatory pleasure deficits could also be due to an impaired ability to generate representations of the reward value of future pleasurable activities (e.g., socializing with a friend), a process dependent on attentional control functions (Burbridge and Barch, 2007). Thus, the inability to co-opt attentional control mechanisms to facilitate the generation and use of reward representations and positive affect could result in a lack of motivation to engage in pleasurable activity (Germans and Kring, 2000) and consequently negatively impact social functioning.

Finally, there is a role for metacognition - processes involved in the capacity to think about thinking, including forming representations of one's own mental state (self-reflection) and others' mental states (ToM; Lysaker et al., 2010a), processes that are important for successful navigation of the social world and may be closely related to attentional control processes (Fernandez-Duque et al., 2000). Impaired metacognition is considered to be characteristic of schizophrenia (Pickup and Frith, 2001) and is observable in high-risk populations (Morrison et al., 2007; Bora and Pantelis, 2013). In schizophrenia, metacognition predicts occupational (Lysaker et al., 2010a), and social functioning (Brüne et al., 2007; Lysaker et al., 2011), and mediates the relationship between neurocognition and social functioning (Lysaker et al., 2010b). Moreover, a recent study found neural activation during ToM mediates between SA and social functioning in schizophrenia participants suggesting that, at least in patient populations, SA partially impacts social functioning through ToM (Dodell-Feder et al., 2014). This may be because difficulty understanding the minds of others causes social interactions to be stressful/unpleasant, resulting in social withdrawal and/or social rejection and consequently poor social functioning (Salvatore et al., 2008). Further research examining putative relationships between SA, ToM, and social impairment are needed.

Clearly, social functioning is complex and multiply determined; a comprehensive model of how SA impacts social functioning would need to incorporate multiple neurocognitive and social cognitive factors (Schmidt et al., 2011). Here we identified attentional control as one proximal mediator of the relationship between SA and social impairment, but there is still much variance to be explained. Future research could include measures of attentional control of emotional information, reward processing, and metacognition in order to examine additional mediators of the relationship between SA and social impairment.

Limitations must be acknowledged. The sole use of selfreport assessments in the current study design could have resulted in inflated relationships due to common measurement bias, thus replication samples and follow-up studies using alternative measures are necessary. In particular, the assessment of attentional control using a self-report questionnaire, although partially validated here in a sub-sample of participants and in prior literature, is less than ideal. Future studies employing behavioral assessments of attentional control are necessary. Similarly, the ability of high SA individuals to self-report their level of SA could be confounded by accompanying deficits in selfreflection/metacognition. As discussed above, future research should include measures of metacognitive processes in order to delineate the unique contribution of SA and metacognition to social impairment. Finally, our sample - although representative of the Greater Boston Community - was comprised solely of healthy individuals, warranting caution when generalizing the results to patient populations. Parallel investigations of the relationship between SA and social impairment in patient samples are needed.

It is important to note that the current study is unable to establish causal directions between variables because of its crosssectional design; a statistically significant mediated effect does not determine the causal direction of a relationship (Preacher and Hayes, 2004). We conducted the current study on a strong theoretical foundation based on prior research demonstrating that SA predicts social impairment (Katsanis et al., 1992; Cohen et al., 2006; Blanchard et al., 2011) and that SA can be partially characterized by attentional control deficits (Giraldez et al., 2000; Barrantes-Vidal et al., 2003), leading us to hypothesize that attentional control is an underlying characteristic of high SA that explains the relationship between SA and social impairment. It is possible that the opposite is true - that social impairment impacts SA via attentional control. However, that this reverse mediation model was not significant lends further support to our theory. Although, it is possible that once social impairments are present there exists a vicious cycle whereby social impairment exacerbates/potentiates SA through some other process (e.g., reward processing, as discussed above), which in turn potentiates social impairment and so on ad infinitum. The question of causality remains, however, and only a longitudinal study design in which attentional control and SA are tracked across

the life span in relation to social functioning can truly determine causal priority of the model. The New York High Risk Project partially investigated this in relation to *physical* anhedonia and attention in a longitudinal follow-up of individuals at genetic risk for schizophrenia (Erlenmeyer-Kimling et al., 1993). Results indicated that poor attentional capabilities as a child predicted physical anhedonia as an adolescent, which in turn predicted social functioning as an adult. It is possible that a similar relationship exists between the development of attentional control, SA, and social functioning. Future research should conduct longitudinal examination of these causal pathways and potential maintenance processes.

CONCLUSION

The current study demonstrates that the relationship between SA and social impairment is partially mediated by attentional control. This has implications for our understanding of a fundamental human desire, the need to belong, and suggests attentional control is one of the mechanisms necessary for successful social interactions. This finding also illuminates one of the mechanisms underlying the relationship between a well-established negative symptom of schizophrenia and social impairment.

ACKNOWLEDGMENTS

This work was supported by Harvard University research funds to Christine I. Hooker and a Sackler Scholar Fellowship from the Sackler Scholar Program in Psychobiology to Laura M. Tully. The authors wish to thank Taylor L. Benson and Roger Mercado for their assistance in collecting data used in this study.

REFERENCES

- Baron, R. M., and Kenny, D. A. (1986). The moderator-mediator variable distinction in social psychological research: conceptual, strategic, and statistical considerations. J. Pers. Soc. Psychol. 51, 1173–1182. doi: 10.1037/0022-3514.51.6.1173
- Barrantes-Vidal, N., Fañanás, L., Rosa, A., Caparrós, B., Dolors Riba, M., and Obiols, J. E. (2003). Neurocognitive, behavioural and neurodevelopmental correlates of schizotypy clusters in adolescents from the general population. *Schizophr. Res.* 61, 293–302. doi: 10.1016/S0920-9964(02)00321-3
- Baumeister, R. F., and Leary, M. R. (1995). The need to belong: desire for interpersonal attachments as a fundamental human motivation. *Psychol. Bull.* 117, 497–529. doi: 10.1037/0033-2909.117.3.497
- Blanchard, J. J., Collins, L. M., Aghevli, M., Leung, W. W., and Cohen, A. S. (2011). Social anhedonia and schizotypy in a community sample: the maryland longitudinal study of schizotypy. *Schizophr. Bull.* 37, 587–602. doi: 10.1093/schbul/sbp107
- Blanchard, J. J., Gangestad, S. W., Brown, S. A., and Horan, W. P. (2000). Hedonic capacity and schizotypy revisited: a taxometric analysis of social anhedonia. *J. Abnorm. Psychol.* 109, 87–95. doi: 10.1037/0021-843X.109.1.87
- Blanchard, J. J., Mueser, K. T., and Bellack, A. S. (1998). Anhedonia, positive and negative affect, and social functioning in schizophrenia. *Schizophr. Bull.* 24, 413– 424. doi: 10.1093/oxfordjournals.schbul.a033336
- Bora, E., and Pantelis, C. (2013). Theory of mind impairments in first-episode psychosis, individuals at ultra-high risk for psychosis and in first-degree relatives of schizophrenia: systematic review and meta-analysis. *Schizophr. Res.* 144, 31–36. doi: 10.1016/j.schres.2012.12.013
- Brown, L. H., Silvia, P. J., Myin-Germeys, I., and Kwapil, T. R. (2007). When the need to belong goes wrong: the expression of social anhedonia and social anxiety in daily life. *Psychol. Sci.* 18, 778–782. doi: 10.1111/j.1467-9280.2007.01978.x
- Brüne, M., Abdel-Hamid, M., Lehmkämper, C., and Sonntag, C. (2007). Mental state attribution, neurocognitive functioning, and psychopathology: what predicts poor social competence in schizophrenia best? *Schizophr. Res.* 92, 151–159. doi: 10.1016/j.schres.2007.01.006

- Burbridge, J. A., and Barch, D. M. (2007). Anhedonia and the experience of emotion in individuals with schizophrenia. J. Abnorm. Psychol. 116, 30–42. doi: 10.1037/0021-843X.116.1.30
- Chan, R. C., Wang, Y., Yan, C., Zhao, Q., McGrath, J., Hsi, X., et al. (2012). A study of trait anhedonia in non-clinical Chinese samples: evidence from the Chapman scales for physical and social anhedonia. *PLoS ONE* 7:e34275. doi: 10.1371/journal.pone.0034275
- Cohen, A. S., Leung, W. W., Saperstein, A. M., and Blanchard, J. J. (2006). Neuropsychological functioning and social anhedonia: results from a community high-risk study. *Schizophr. Res.* 85, 132–141. doi: 10.1016/j.schres.2006.03.044
- Derryberry, D., and Reed, M. A. (2002). Anxiety-related attentional biases and their regulation by attentional control. *J. Abnorm. Psychol.* 111, 225–236. doi: 10.1037/0021-843X.111.2.225
- Dodell-Feder, D., Tully, L. M., Lincoln, S. H., and Hooker, C. I. (2014). The neural basis of theory of mind and its relationship to social functioning and social anhedonia in individuals with schizophrenia. *Neuroimage Clin.* 4, 154–163. doi: 10.1016/j.nicl.2013.11.006
- Eckblad, M., Chapman, L. J., Chapman, J. P., and Mishlove, M. (1982). The Revised Social Anhedonia Scale. Unpublished Test. (Available from T. R. Kwapil, Department of Psychology, University of North Carolina at Greensboro, P.O. Box 26164, Greensboro, NC 27402-6164, USA).
- Erlenmeyer-Kimling, L., and Cornblatt, B. A. (1992). A summary of attentional findings in the New York high-risk project. *J. Psychiatr. Res.* 26, 405–426. doi: 10.1016/0022-3956(92)90043-N
- Erlenmeyer-Kimling, L., Cornblatt, B. A., Rock, D., Roberts, S., Bell, M., and West, A. (1993). The New York High-Risk Project: anhedonia, attentional deviance, and psychopathology. *Schizophr. Bull.* 19, 141–153. doi: 10.1093/schbul/19.1.141
- Fairchild, A. J., MacKinnon, D. P., Taborga, M. P., and Taylor, A. B. (2009). R2 effect-size measures for mediation analysis. *Behav. Res. Methods* 41, 486–498. doi: 10.3758/BRM.41.2.486
- Fajkowska, M., and Derryberry, D. (2010). Psychometric properties of Attentional Control Scale: the preliminary study on a polish sample. *Polish Psychol. Bull.* 41, 1–7. doi: 10.2478/s10059-010-0001-7
- Fernandez-Duque, D., Baird, J. A., and Posner, M. I. (2000). Executive attention and metacognitive regulation. *Conscious. Cogn.* 9, 288–307. doi: 10.1006/ccog.2000.0447
- First, M. B., Gibbon, M., Spitzer, R. L., Williams, J. B. W., and Benjamin, L. S. (1997). Structured Clinical Interview for DSM-IV Axis II Personality Disorders (SCID-II). Washington, DC: American Psychiatric Press, Inc.
- First, M. B., Spitzer, R. L., Gibbon, M., and Williams, J. B. W. (2002). Structured Clinical Interview for DSM-IV-TR Axis I Disorders, Research Version, Patient Edition. (SCID-I/P). New York: Biometrics Research, New York State Psychiatric Institute.
- Fonseca-Pedrero, E., Paino, M., Lemos-Giráldez, S., García-Cueto, E., Villazón-García, Ú., Bobes, J., et al. (2009). Psychometric properties of the revised physical and social anhedonia scales in non-clinical young adults. *Span. J. Psychol.* 12, 815–822. doi: 10.1017/S1138741600002183
- Germans, M. K., and Kring, A. M. (2000). Hedonic deficit in anhedonia: support for the role of approach motivation. *Pers. Individ. Dif.* 28, 659–672. doi: 10.1016/S0191-8869(99)00129-4
- Giraldez, S. L., Caro, M. I., Lopez Rodrigo, A. M., Paino Pineiro, M., and Besteiro Gonzalez, J. L. (2000). Assessment of essential components of schizotypy using neurocognitive measures. *Psychol. Spain* 4, 183–194.
- Green, M. F., Kern, R. S., Braff, D. L., and Mintz, J. (2000). Neurocognitive deficits and functional outcome in schizophrenia: are we measuring the "Right Stuff"? *Schizophr. Bull.* 26, 119–136. doi: 10.1093/oxfordjournals.schbul. a033430
- Gyurak, A., Hooker, C. I., Miyakawa, A., Verosky, S., Luerssen, A., and Ayduk, Ö. N. (2012). Individual differences in neural responses to social rejection: the joint effect of self-esteem and attentional control. *Soc. Cogn. Affect. Neurosci.* 7, 322–331. doi: 10.1093/scan/nsr014
- Hayes, A. F. (2009). Beyond baron and kenny: statistical mediation analysis in the new millennium. *Commun. Monogr.* 76, 408–420. doi: 10.1080/03637750903310360
- Heatherton, T. F., and Wagner, D. D. (2011). Cognitive neuroscience of selfregulation failure. *Trends Cogn. Sci.* 15, 132–139. doi: 10.1016/j.tics.2010. 12.005
- Hooker, C. I., Benson, T. L., Gyurak, A., Yin, H., Tully, L. M., and Lincoln, S. H. (2014). Neural activity to positive expressions predicts daily experience

of schizophrenia-spectrum symptoms in adults with high social anhedonia. *J. Abnorm. Psychol.* 123, 190. doi: 10.1037/a0035223

- Hooker, C. I., Gyurak, A., Verosky, S. C., Miyakawa, A., and Ayduk, Ö. (2010). Neural activity to a partner's facial expression predicts self-regulation after conflict. *Biol. Psychiatry* 67, 406–413. doi: 10.1016/j.biopsych.2009.10.014
- Hooker, C. I., Tully, L. M., Verosky, S. C., Fisher, M., Holland, C., and Vinogradov, S. (2011). Can I trust you? Negative affective priming influences social judgments in schizophrenia. J. Abnorm. Psychol. 120, 98–107. doi: 10.1037/a0020630
- Horan, W. P., Blanchard, J. J., Clark, L. A., and Green, M. F. (2008). Affective traits in schizophrenia and schizotypy. *Schizophr. Bull.* 34, 856–874. doi: 10.1093/schbul/sbn083
- Hoyle, R. H., and Kenny, D. A. (1999). "Sample size, reliability, and tests of statistical mediation," in *Statistical Strategies for Small Sample Research*, ed. R. H. Hoyle (Thousand Oaks: Sage), 195–222.
- Katsanis, J., Iacono, W. G., Beiser, M., and Lacey, L. (1992). Clinical correlates of anhedonia and perceptual aberration in first-episode patients with schizophrenia and affective disorder. *J. Abnorm. Psychol.* 101, 184–191. doi: 10.1037/0021-843X.101.1.184
- Kerns, J. G., Docherty, A. R., and Martin, E. A. (2008). Social and physical anhedonia and valence and arousal aspects of emotional experience. *J. Abnorm. Psychol.* 117, 735. doi: 10.1037/a0013601
- Kwapil, T. R. (1998). Social anhedonia as a predictor of the development of schizophrenia-spectrum disorders. J. Abnorm. Psychol. 107, 558–565. doi: 10.1037/0021-843X.107.4.558
- Kwapil, T. R., Silvia, P. J., Myin-Germeys, I., Anderson, A. J., Coates, S. A., and Brown, L. H. (2009). The social world of the socially anhedonic: exploring the daily ecology of asociality. *J. Res. Pers.* 43, 103–106. doi: 10.1016/j.jrp.2008.10.008
- Landis, J. R., and Koch, G. G. (1977). The measurement of observer agreement for categorical data. *Biometrics* 33, 159–174. doi: 10.2307/2529310
- Leak, G. K. (1991). An examination of the construct validity of the Social Anhedonia Scale. J. Pers. Assess. 56, 84–95. doi: 10.1207/s15327752jpa5601_8
- Lesh, T. A., Niendam, T. A., Minzenberg, M. J., and Carter, C. S. (2011). Cognitive control deficits in schizophrenia: mechanisms and meaning. *Neuropsychopharmacology* 36, 316–338. doi: 10.1038/npp.2010.156
- Llerena, K., Park, S. G., Couture, S. M., and Blanchard, J. J. (2012). Social anhedonia and affiliation: examining behavior and subjective reactions within a social interaction. *Psychiatry Res.* 200, 679–686. doi: 10.1016/j.psychres.2012. 07.050
- Lysaker, P. H., Dimaggio, G., Carcione, A., Procacci, M., Buck, K. D., Davis, L. W., et al. (2010a). Metacognition and schizophrenia: the capacity for self-reflectivity as a predictor for prospective assessments of work performance over six months. *Schizophr. Res.* 122, 124–130. doi: 10.1016/j.schres.2009.04.024
- Lysaker, P. H., Shea, A., Buck, K., Dimaggio, G., Nicolò, G., Procacci, M., et al. (2010b). Metacognition as a mediator of the effects of impairments in neurocognition on social function in schizophrenia spectrum disorders. *Acta Psychiatr. Scand.* 122, 405–413. doi: 10.1111/j.1600-0447.2010.01554.x
- Lysaker, P. H., Erickson, M. A., Buck, B., Buck, K. D., Olesek, K., Grant, M. L., et al. (2011). Metacognition and social function in schizophrenia: associations over a period of five months. *Cogn. Neuropsychiatry* 16, 241–255. doi: 10.1080/13546805.2010.530470
- MacKinnon, D. P., Lockwood, C. M., Hoffman, J. M., West, S. G., and Sheets, V. (2002). A comparison of methods to test mediation and other intervening variable effects. *Psychol. Methods* 7, 83–104. doi: 10.1037/1082-989x.7.1.83
- Meehl, P. E. (1962). Schizotaxia, schizotypy, schizophrenia. Am. Psychol. 17, 827–838. doi: 10.1037/h0041029
- Miller, G., Chen, E., and Cole, S. W. (2008). Health psychology: developing biologically plausible models linking the social world and physical health. *Annu. Rev. Psychol.* 60, 501–524. doi: 10.1146/annurev.psych.60.110707.163551
- Morrison, A. P., French, P., and Wells, A. (2007). Metacognitive beliefs across the continuum of psychosis: comparisons between patients with psychotic disorders, patients at ultra-high risk and non-patients. *Behav. Res. Ther.* 45, 2241–2246. doi: 10.1016/j.brat.2007.01.002
- Pickup, G. J., and Frith, C. D. (2001). Theory of mind impairments in schizophrenia: symptomatology, severity and specificity. *Psychol. Med.* 31, 207–220. doi: 10.1017/S0033291701003385
- Pizzagalli, D. (2010). The "Anhedonia Paradox" in Schizophrenia: insights from affective neuroscience. *Biol. Psychiatry* 67, 899–901. doi: 10.1016/j.biopsych.2010. 02.022

- Posner, M. I., Rothbart, M., Vizueta, N., Levy, K., Evans, D., Thomas, K., et al. (2002). Attentional mechanisms of borderline personality disorder. *Proc. Natl. Acad. Sci.* U.S.A. 99, 16366–16370. doi: 10.1073/pnas.252644699
- Preacher, K. J., and Hayes, A. F. (2004). SPSS and SAS procedures for estimating indirect effects in simple mediation models. *Behav. Res. Methods Instrum. Comput.* 36, 717–731. doi: 10.3758/BF03206553
- Preacher, K. J., and Hayes, A. F. (2008). Asymptotic and resampling strategies for assessing and comparing indirect effects in multiple mediator models. *Behav. Res. Methods* 40, 879–891. doi: 10.3758/brm.40.3.879
- Salvatore, G., Dimaggio, G., Popolo, R., and Lysaker, P. H. (2008). Deficits in mindreading in stressful contexts and their relationships to social withdrawal in schizophrenia. *Bull. Menninger Clin.* 72, 191–209. doi: 10.1521/bumc.2008.72.3.191
- Schmidt, S. J., Mueller, D. R., and Roder, V. (2011). Social cognition as a mediator variable between neurocognition and functional outcome in schizophrenia: empirical review and new results by structural equation modeling. *Schizophr. Bull.* 37(suppl. 2), S41–S54. doi: 10.1093/schbul/sbr079
- Silvia, P. J., and Kwapil, T. R. (2011). Aberrant asociality: how individual differences in social anhedonia illuminate the need to belong. J. Pers. 79, 1013–1030. doi: 10.1111/j.1467-6494.2010.00702.x
- Sobel, M. E. (1982). "Asymptotic confidence intervals for indirect effects in structural equation models," in *Sociological Methodology*, ed. S. Leinhart (San Francisco, CA: Jossey-Bass), 290–312.
- Troisi, A., Alcini, S., Coviello, M., Croce Nanni, R., and Siracusano, A. (2010). Adult attachment style and social anhedonia in healthy volunteers. *Pers. Individ. Dif.* 48, 640–643. doi: 10.1016/j.paid.2010.01.002
- Tully, L. M., Lincoln, S. H., and Hooker, C. I. (2012). Impaired executive control of emotional information in social anhedonia. *Psychiatry Res.* 197, 29–35. doi: 10.1016/j.psychres.2011.12.023
- Tully, L. M., Lincoln, S. H., and Hooker, C. I. (2014). Lateral prefrontal cortex activity during cognitive control of emotion predicts response to social stress in schizophrenia. *Neuroimage Clin.* 6, 43–53. doi: 10.1016/j.nicl.2014. 08.012
- Tully, L. M., and Niendam, T. A. (2014). Beyond "cold" cognition: exploring cognitive control of emotion as a risk factor for psychosis. *Curr. Behav. Neurosci. Rep.* 1, 170–181. doi: 10.1007/s40473-014-0016-z
- Vasey, M. W., Harbaugh, C. N., Mikolich, M., Firestone, A., and Bijttebier, P. (2013). Positive affectivity and attentional control moderate the link between negative affectivity and depressed mood. *Pers. Individ. dif.* 54, 802–807. doi: 10.1016/j.paid.2012.12.012
- Watson, D., and Naragon-Gainey, K. (2010). On the specificity of positive emotional dysfunction in psychopathology: evidence from the mood and anxiety disorders and schizophrenia/schizotypy. *Clin. Psychol. Rev.* 30, 839–848. doi: 10.1016/j.cpr.2009.11.002
- Wechsler, D. (1999). Wechsler Abbreviated Scale of Intelligence. San Antonio, TX: The Psychological Corporation.
- Weissman, M. M., Prusoff, B. A., and Thompson, W. D. (1978). Social adjustment by self-report in a community sample and in psychiatric outpatients. J. Nervous Ment. Dis. 166, 317–326. doi: 10.1097/00005053-197805000-00002

Conflict of Interest Statement: The authors declare that the research was conducted in the absence of any commercial or financial relationships that could be construed as a potential conflict of interest.

Received: 30 January 2014; accepted: 12 November 2014; published online: 03 December 2014.

Citation: Tully LM, Lincoln SH and Hooker CI (2014) Attentional control mediates the relationship between social anhedonia and social impairment. Front. Psychol. 5:1384. doi: 10.3389/fpsyg.2014.01384

This article was submitted to Psychopathology, a section of the journal Frontiers in Psychology.

Copyright © 2014 Tully, Lincoln and Hooker. This is an open-access article distributed under the terms of the Creative Commons Attribution License (CC BY). The use, distribution or reproduction in other forums is permitted, provided the original author(s) or licensor are credited and that the original publication in this journal is cited, in accordance with accepted academic practice. No use, distribution or reproduction is permitted which does not comply with these terms.